

HEADCOUNT ENROLLMENT

1,910

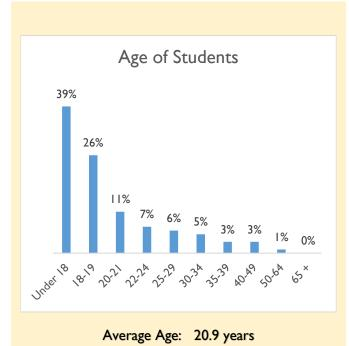


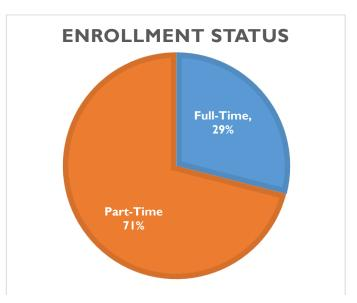


60% Female 40% Male

RACE OF STUDENTS

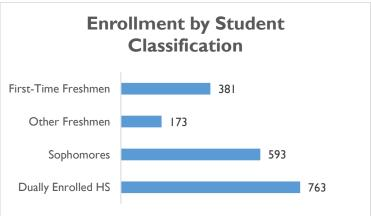
| BLACK/AFRICAN AMERICAN | 22% |
|------------------------|------|
| WHITE | .69% |
| HISPANIC/LATINO | 4% |
| 2 OR MORE RACES | 3% |
| OTHER/UNKNOWN | 2% |





Credit Hours Produced

| S tatus | Headcount | Credit Hours |
|----------------|-----------|---------------------|
| Full-time | 561 | 7,720 |
| Part-time | 1,349 | 7,763 |
| Totals | 1,910 | 15,483 |



Residency Status of Students

Out-of-State Residency (2%)



In-State Residency (98%)

Data Sources: Alabama Community College System Data Access and Exchange (DAX)

FAST FACTS

FALL 2023

Percentage of Students Receiving Any Financial Aid

76%

Title IV Financial Aid



Percentage of Students Receiving Title IV Aid 40%

| Title IV Aid | # of Awards | Average Award |
|---|----------------|------------------|
| Pell Grant | 589 | \$2,535 |
| Supplemental Educational Opportunity Grant (SEOG) | 78 | \$ 240 |
| Federal Work Study | 7 | \$1,739 |
| Direct Loans | 578 | \$1,143 |

Career-Tech Dual Enrollment Scholarships \$390,452

High School Students Average Scholarship Award - \$838

Athletic Aid

<u>Ba</u>seball

- 23 Scholarship Awards
- Average Scholarship \$3,973
- Total Scholarship Awards \$91,372

Golf

- 6 Scholarship Awards
- Average Scholarship Award \$3,749
- Total Scholarship Awards \$22,493

Softball

- 19 Scholarship Awards
- Average Scholarship Award \$2,964
- Total Scholarship Awards \$56,313

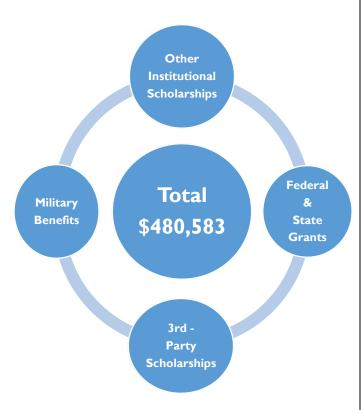
Womens Tennis

- 6 Scholarship Awards
- Average Scholarship Award \$2,711
- Total Scholarship Awards \$16,266

Athletic Managers

- I Scholarship Award
- Average Scholarship Award \$1,800
- Total Scholarship Awards \$1,800

Other Sources of Aid



Data Sources: Alabama Community College System Data Access and Exchange (DAX)



FAST FACTS



2022-2023 Academic Year



ASSOCIATE DEGREES (AS, AAS, AOT) 156 CERTIFICATES 82

SHORT-TERM CERTIFICATES 262

College Mission

Central Alabama Community College promotes student success in affordable, comprehensive, and diverse academic and career learning environments to advance quality of life through economic, community, and workforce development.

Locations



Data Sources: Alabama Community College System Data Access and Exchange (DAX)